# Brief Introduction to IEEE P802.1CF

## IEEE 802.1 OmniRAN TG Chair: Max Riegel (Nokia BellLabs) 2016-11-10

EEE 802

802.11

**Public Wi-Fi** 

802.15

## There is Evidence to consider Commonalities of IEEE 802 Access Networks

- More (huge) networks are coming up by everything gets connected
   e.g. SmartGrid, ITS, IoT, ...
- New markets for IEEE 802 access technologies
  - e.g. factory automation, in-car communication, home automation, ...

IEEE

EEE

IEEE 802

802.16

Hotel

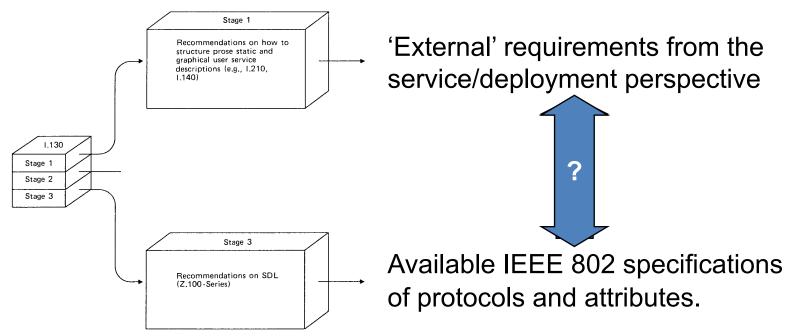
- IEEE 802 access is becoming more heterogeneous
  - multiple network interfaces
    - e.g. IEEE 802.3, IEEE 802.11, IEEE 802.15...
  - multiple access network topologies
    - e.g. IEEE802.11 in residential, corporate and public



- multiple network subscriptions
  - e.g. multiple subscriptions for same interface
- New emerging techniques, like SDN and virtualization

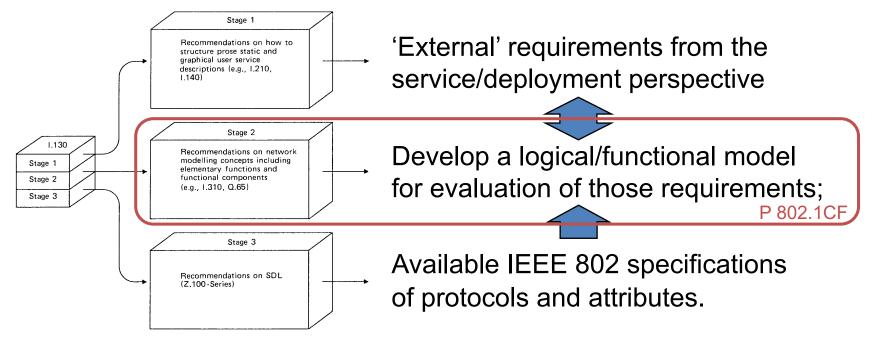
## IEEE 802 demands a kind of 'Stage 2' Network Specification in 3 Stages

- For the specification of the Integrated Services Digital Network the ITU-T defined in its Rec. I.130 a sequential 3 stage process,.
- This process is nowadays commonly used in most telecommunication network standardization activities.



## IEEE 802 demands a kind of 'Stage 2' Network Specification in 3 Stages

- For the specification of the Integrated Services Digital Network the ITU-T defined in its Rec. I.130 a sequential 3 stage process,.
- This process is nowadays commonly used in most telecommunication network standardization activities.



• A 'Stage 2' specification would provide a mapping of the existing IEEE 802 protocols to a functional network model, which facilitates easier evaluation and better understanding of end-to-end behavior.

#### P802.1CF PAR

#### Project Title: Network Reference Model and Functional Description of IEEE 802 Access Network

#### • Scope:

This Recommended Practice specifies an access network, which connects terminals to their access routers, utilizing technologies based on the family of IEEE 802 Standards by providing an access network reference model, including entities and reference points along with behavioral and functional descriptions of communications among those entities.

#### • Purpose:

Heterogeneous networks may include multiple network interfaces, multiple network access technologies, and multiple network subscriptions. In some cases such heterogeneous functionality must be supported in a single user terminal.

This Recommended Practice supports the design and deployment of access networks based on IEEE 802 technologies, guides the developers of extensions to the existing standards in support of a heterogeneous access network, and enables the use of IEEE 802 standards in new network deployments by specifying the functions of the IEEE 802 technologies when deployed in access networks.

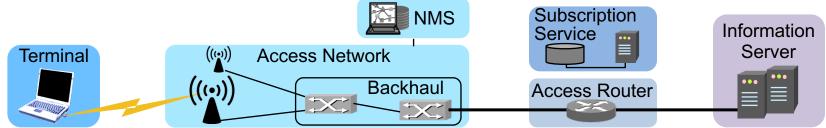
## P802.1CF D0.3 ToC

- 1. Overview
- 2. Normative references
- 3. Definitions
- 4. Acronyms, abbreviations, and conventions
- 5. Conformance
- 6. Network Reference Model
  - 1. Basic architectural concepts and terms
  - 2. Overview of IEEE 802 Network Reference Model
  - 3. Basic Network Reference Model
  - 4. NRM with Coordination and Information Service
  - 5. Comprehensive Network Reference Model
  - 6. Operational roles
  - 7. Network Virtualization
  - 8. Identifiers of functional entities
  - 9. Deployment scenarios

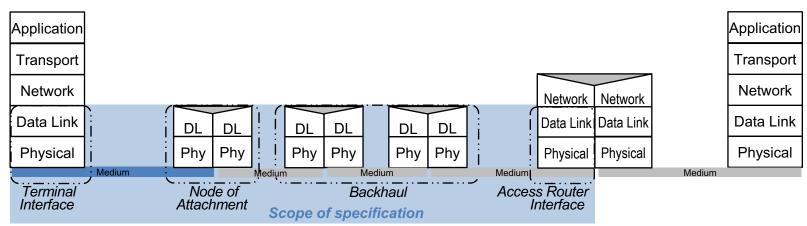
- 7. Functional Decomposition and Design
  - 1. Access network setup
  - 2. Access network discovery and selection
  - 3. Association and disassociation
  - 4. Authentication and trust establishment
  - 5. Data path establishment, relocation and teardown
  - 6. Authorization, QoS and policy control
  - 7. Accounting and monitoring
  - 8. Fault diagnostics and maintenance
- 8. Network virtualization functions
  - 1. SDN functional decomposition
  - 2. Network Function Virtualization
  - 3. Virtual Network Instantiation

#### Network Reference Model design

Core functional entities were identified from a common topology figure of an access infrastructure




 The portion of the access infrastructure in scope of IEEE 802 was defined according to the protocol layer architecture of the data path



 IEEE 802 access network describes the layer 2 network between terminal and access router implemented through IEEE 802 technologies.

#### Network Reference Model basics

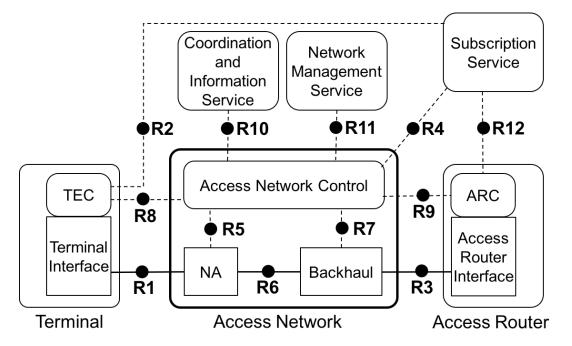
 The NRM denotes the functional entities and their relation to each others



- Functional entities represented by rounded rectangles
- Relations are shown by reference points indicating interfaces
  - Reference points are denoted through R...
    - Total of 12 reference points in the model
  - Two different kind of reference points
    - Forwarding path of Ethernet frames
      - Represented by solid lines
    - Control interfaces
      - Represented by dotted lines

#### **Comprehensive Network Reference Model**

• Comprehensive NRM shows highest level of details

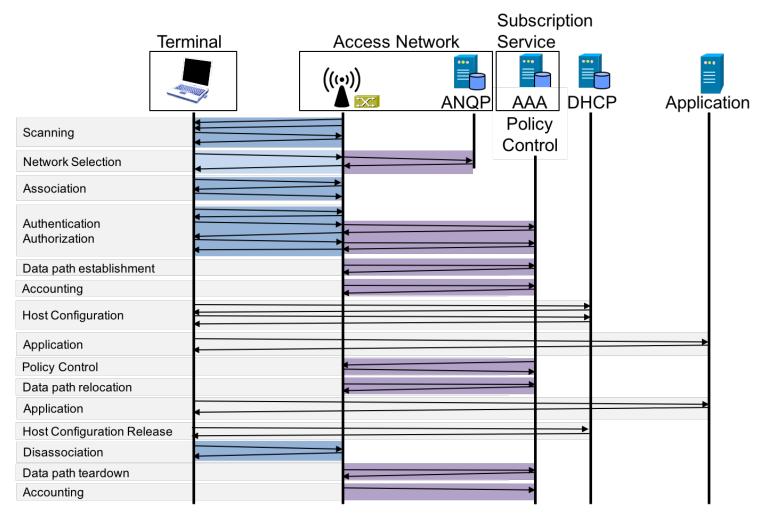


- NRM represents a logical view on an access network
  Ear the purpose to define interfaces
  - For the purpose to define interfaces
- Control interfaces cover only attributes related to IEEE 802
  - Protocol details on control interfaces are out of scope

## Functional Decomposition and Design

- Describes initialization of the network and the life cycle of user sessions
  - Initialization
    - Access network setup
  - Life cycle of an user session
    - Access network discovery and selection
    - Association and disassociation
    - Authentication and trust establishment
    - Data path establishment, relocation and teardown
    - Authorization, QoS and policy control
    - Accounting and monitoring
    - Fault diagnostics and maintenance
- Provides the insights into the required IEEE 802 functions and control information for network operation.

#### Session life cycle of IEEE 802 access



IEEE 802 messaging over R1

IEEE 802 control messaging

### Advanced topic: Network virtualization

- Specification provides model for network virtualization <u>5</u>5 CIS 1P1 ARI 6 R7 Access Router Access Infrastructure
- Covers architectural aspects of SDN and NFV for IEEE 802 access network

#### Status of the work

- Current draft P802.1CF-D0.3 provides initial text for all sections
- Not all details are sufficiently described yet
- Specification of network virtualization concepts is still evolving.
- Review and input from networking experts wanted to detect flaws and to enhance the document.

#### How to get access to the specification

#### IEEE P802.1CF/D0.3 IEEE Draft Recommended Practice for Network Reference Model and Functional Description of IEEE 802® Access Network 6 IMPORTANT NOTICE: IEEE Standards documents are not intended to ensure safety, health, or 7 environmental protection, or ensure against interference with or from other devices or networks. 8 Implementers of IEEE Standards documents are responsible for determining and complying with all 9 appropriate safety, security, environmental, health, and interference protection practices and all 10 applicable laws and regulations. 11 This IEEE document is made available for use subject to important notices and legal disclaimers. These 12 notices and disclaimers appear in all publications containing this document and may be found under the 13 heading "Important Notice" or "Important Notices and Disclaimers Concerning IEEE Documents." They 14 can also be obtained on request from IEEE or viewed at http://standards.ieee.org/IPR/disclaimers.html. 15 Sponsor 16 LAN/MAN Standards Committee 17 of the 18 IEEE ComputerSociety 20 Prepared by the OmniRAN Task Group of IEEE 802.1 22 Copyright © 2016 by the IEEE. 23 Three Park Avenue

24 New York, New York 10016-5997, USA

25 All rights reserved.

<sup>26</sup> This document is an unapproved draft of a proposed IEEE Standard. As such, this document is <sup>27</sup> subject to change. USE AT YOUR OWN RISK! IEEE copyright statements SHALL NOT BE <sup>28</sup> REMOVED from draft or approved IEEE standards, or modified in any way. Because this is an <sup>29</sup> unapproved draft, this document must not be utilized for any conformance/compliance purposes. <sup>30</sup> Permission is hereby granted for officers from each IEEE Standards Working Group or Committee <sup>31</sup> to reproduce the draft document developed by that Working Group for purposes of international <sup>32</sup> atomardization consideration. IEEE Standards Department must be informed of the submission for <sup>33</sup> consideration prior to any reproduction for international standardization consideration <sup>4</sup> (stds.jrr@ieee.org). Prior to adoption of this document, in whole or in part, by another standards <sup>54</sup> (stds.jpr@ieee.org). When requesting permission, IEEE Standards Department will require a copy <sup>34</sup> of the standard development organization's document highlighting the use of IEEE content. Other <sup>34</sup> permission from the IEEE Standards Department, in whole or in part, must also obtain <sup>35</sup> optimission from the IEEE Standards Department will require a copy <sup>34</sup> of the steles test andard development organization's document highlighting the use of IEEE content. Other <sup>34</sup> permission from the IEEE Standards Department.

Copyright © 2016 IEEE. All rights reserved

- IEEE 802 draft specifications are not publicly available.
- RFC 7241 describes various ways for IETF participants to get access to the draft specification.

 Please contact IEEE 802.1 chair Glenn Parsons <glenn.parsons@ericsson.com>